

Trackital OVER 100 YEARS OF NICONATION

As the innovation leader, Makita leads the industry with best-in-class quality cordless products. Makita's cordless products deliver the power, speed, and run-time to handle any project from wood and metalworking to concrete and dust extraction. From the job site to your home, Makita offers a wide range of cordless products ready to use anytime, anywhere.

TECHNOLOGIES



BRUSHLESS MOTOR

Eliminates carbon brushes, enabling the BL™ Motor to run cooler and more efficiently for longer life and maximum performance



EXTREME PROTECTION TECHNOLOGY

XPT is a series of integrated seals engineered to channel away dust and water for increased durability in harsh conditions.



ANTI-VIBRATION TECHNOLOGY

AVT is a counterbalance system inside the tool that reduces vibration for user safety with no compromise in power and performance



AUTOMATIC TORQUE DRIVE TECHNOLOGY

Adjusts speed and torque for optimal performance, even in the most demanding applications.



ACTIVE FEEDBACK-SENSING TECHNOLOGY

Electronically turns off the motor if rotation of the attachment is suddenly forced to stop to minimise the effect of kick-back.



AUTO-START WIRELESS SYSTEM

Uses Bluetooth® technology for wireless power-on and power-off communication between the equipped tool and dust extractor.



DEEP AND EXACT CUTTING TECHNOLOGY

More cutting capacity and out-of-the-box accuracy for superior cutting performance.



SUPPRESSION OF MOTOR SPEED

Reduces RPM and vibration creating a more accurate starting for user convenience



SUPER JOINT SYSTEM

SJS is a mechanical clutch system that helps prevent motor and gear damage in grinders if the wheel is forced to a stop for safety and durability.



SUPER JOINT SYSTEM II

SJS II is a leaf spring and cam gear drive mechanism in grinders that is engineered to reduce vibration for increased user comfort during extended use.



Engineered to achieve the optimum power required for heavier load applications. These high-powered products are the one-battery solution to handle the most demanding jobs and environments.

MOST POWERFUL SYSTEM

OUTPOWER



OUTSMART



OUTLAST







ONE SYSTEM. ENDLESS POSSIBILITIES

Makita's Brushless Motor, battery technology, and enhanced communications work together to deliver maximum performance and efficiency for every trade

WORLD'S LARGEST 18V SYSTEM

LXT BATTERY
MORE RUN
TIME



LXT RAPID CHARGER
FASTER
CHARGING



BRUSHLESS MOTOR
LONGER
MOTOR LIFE



STAR PROTECTION COMPUTER CONTROLS

EFFICIENT POWER



18V



Trakita.

320 PRODUCTS*
ONE SYSTEM

36V



VEHICLE MAINTENANCE

ACCESSORIES



191A79-9 Flexible Hose 120cm (47-1/4")



191W58-9 Flexible Hose 120cm (47-1/4")



1911M9-1 Extension Pipe



191A76-5 Lock on Adaptor



191A77-3 Angle Adaptor



191A78-1 Coupler Set (3pk)



191W61-0 Adapter



<u>LXT</u> DGP180 18V Grease Gun

- Features two speed modes: Low and Auto-Speed for better control
- · Auto-Speed mode applies grease while varying the flow rate automatically
- Variable speed trigger allows the user to adjust discharge rate
- · Lock-on button for user convenience during longer work periods
- 120 cm (47-1/4") flexible hose offers greater access for difficult to reach fittings
- · Air bleed valve assists in faster pump priming

69 MPA (10,000 PSI) Max Pressure

290 ml/min (10.0 oz/min) Max Flow Rate

Grease Capacity

w/ Barrel A: Cartridge / Bulk: 410 / 455 g (14.5 / 16.0 oz) w/ Barrel B: Cartridge / Bulk: 450 / 570 g (15.9 / 20.1 oz) w/ Barrel C: Cartridge / Bulk: 500 / 570 g (17.6 / 20.1 oz)



BL XPT

BL



TW001G

40V Max Impact Wrench

- 3 forward and 3 reverse Auto-Stop modes for increased efficiency
- Higher torque and more compact
- · Ultra-smooth variable speed trigger provides optimum control

Square Drive 19 mm (3/4")

Max Torque 1,800 N·m (1,330 ft.lbs.)

Nut Busting Torque 2,050 N·m (1,510 ft.lbs.)

0 - 950 / 1,150 / 1,400 / 1,800 RPM

0 - 1,900 / 2,200 / 2,400 / 2,500 IPM



<u>LXT.</u> DTW1001

18V Impact Wrench

- 3-speed power selection switch
- 3/4" anvil with friction ring and thru hole retention system for maximum productivity

Square Drive 19 mm (3/4")

Max Torque 1,250 N⋅m (920 ft.lbs)

Nut Busting Torque 1,700 N·m (1,250 ft.lbs.)

0 - 900 / 1,000 / 1,800 RPM

0 - 1,800 / 2,000 / 2,200 IPM







XGT **HS010G** BL XPT AWS (BRAKE)

40V Max 235 mm (9-1/4") Circular Saw

- Aluminum plate base Magnesium diecast blade case
- Electric brake for maximum productivity

Max cutting capacity 90°: 85 mm (3-3/8") 45°: 61 mm (2-3/8") 60°: 41 mm (1-5/8")

4,000 RPM



EL XPT ADT AWS (BRAKE)

40V Max 185 mm (7-1/4") Circular Saw

- Die-cast magnesium base, blade guard, and blade cover for a lightweight and durable design
- · Electric brake for maximum productivity

Max cutting capacity 90°: 68.5 / 66 mm (2-11/16 / 2-5/8") 45°: 47.5 / 45.5 mm (1-7/8 / 1-13/16") 56°: 35.5 / 34 mm (1-3/8 / 1-5/16")

6,000 RPM



XGT **RS002G**

BL XPT AWS (BRAKE)

40V Max 260 mm (10-1/4") Circular Saw

- 2X faster cutting than a corded unit
- Cuts 4X material in a single pass
- Electric brake for maximum productivity

Max cutting capacity 90°: 95 mm (3-3/4") 45°: 70 mm (2-3/4") 56°: 54.5 mm (2-1/8")

4,000 RPM



LXT **DHS711**

36V 185 mm (7-1/4") Circular Saw

- Lightweight for operator comfort
- Reinforced magnesium base for durability
- Electric brake for maximum productivity

Max cutting capacity 90°: 68.5 / 66 mm (2-11/16 / 2-5/8") 45°: 49 / 47.5 mm (1-15/16 / 1-7/8") 50°: 44 / 42.5 mm (1-3/4 / 1-11/16")

4,800 RPM



XGT

BL XPT ADT (RAKE) **RS001G**

40V Max 185 mm (7-1/4") Circular Saw

- Optimum cutting performance
- Up to 375 cuts per charge in 2X4 SPF lumber
- Electric brake for maximum productivity

Max cutting capacity 90°: 65 mm (2-9/16") 45°: 45 mm (1-3/4") 53°: 38 mm (1-1/2")

6,400 RPM



LXT.
IV 101 101 301 MOTOR XPT ADT AWS (RAKE)

36V 185 mm (7-1/4") Circular Saw

- Delivers up to 610 crosscuts per charge in 2x4 SPF lumber using two 5.0Ah batteries
- Electric brake for maximum productivity

Max cutting capacity 90°: 68.5 / 66 mm (2-11/16 / 2-5/8") 45°: 47.5 / 45.5 mm (1-7/8 / 1-13/16") 56°: 35.5 / 34 mm (1-3/8 / 1-5/16")

6,000 RPM

BRAKE



5007N 185 mm (7-1/4") Circular Saw

- Lower guard design improves performance when making bevel and narrow cuts
- · Large ball bearings and gears for longer tool life

1,800W (15Amp)

Max cutting capacity 90°: 63.5 mm (2-1/2") 45°: 45 mm (1-3/4") 50°: 35 mm (1-3/8")

5,800 RPM



5477NB 185 mm (7-1/4") Hypoid Saw

- Heat treated hypoid gears for long lasting performance
- Oversized top handle for added comfort

1,800W (15Amp)

Max cutting capacity 90°: 60 mm (2-3/8") 45°: 44 mm (1-3/4") 50°: 40 mm (1-9/16")

4,500 RPM



2703 255 mm (10") Table Saw

- Smooth precision cutting on a large table: 560mm x 686mm (22" x 27")
- · Lightweight for easy transportation

1,650W (15Amp)

Max cutting capacity 90°: 91 mm (3-9/16") 45°: 63 mm (2-1/2")

4,600 RPM



5008MG 210 mm (8-1/4") Circular Saw

- Magnesium components create a saw with less weight that's job site tough
- · Ergonomically designed handle

1,800W (15Amp)

Max cutting capacity 90°: 75.5 mm (3") 45°: 57 mm (2-1/4") 50°: 51.5 mm (2")

5,200 RPM



HS0600 260 mm (10-1/4") Circular Saw

- Cuts 4x material in a single pass
- Dual front and rear bevel supports provide additional rigidity for precise bevel cuts

2,000W (15Amp)

Max cutting capacity 90°: 97 / 101 mm (3-13/16" / 4") 45°: 68 / 71 mm (2-11/16" / 2-13/16") 50°: 61 / 63 mm (2-3/8" / 2-1/2")

4,300 RPM



2704 260 mm (10-1/4") Table Saw

- Smooth precision cutting on a large table: 665mm x 766mm (26-1/4" x 30-1/4")
- Electric brake for increased productivity

1,650W (15Amp)

Max cutting capacity 90°: 93 mm (3-5/8") 45°: 64 mm (2-1/2")

4,800 RPM

ACCESSORIES



B-61656 7-1/4" 24T Carbide-Tipped Max Efficiency Circular Saw Blade



D-03436 7-1/4" 24T Circular Saw Blade



D-21521 8-1/4" 24T Carbide-Tipped Circular Saw Blade



D-31728 8-1/4" 40T Carbide-Tipped Circular Saw Blade



E-01965 9-1/4" 24T Carbide-Tipped Max Efficiency Circular Saw Blade



A-94910 10-1/4" 24T Carbide-Tipped Circular Saw Blade



195617-3 10" 24T Carbide-Tipped Circular Saw Blade





HP001G

40V Max Hammer Drill

- Electronic digital clutch (41 settings in low speed, 21 settings in high speed)
- Ultra-smooth variable speed trigger

Chuck capacity 13 mm (1/2")

Max Torque 125 N·m (1,100 in.lbs.)

0 - 650 / 0 - 2,600 RPM

0 - 9,750 / 0 - 39,000 IPM



XGT **HP002G**

40V Max Hammer Drill

- Compact in size, making it ideal for tight spaces
- 2 speed settings
- Ultra-smooth variable speed trigger

Chuck capacity 13 mm (1/2")

Max Torque 65 N·m (580 in.lbs.)

0 - 600 / 0 - 2,200 RPM

0 - 9,000 / 0 - 33,000 IPM



LXT **DHP486**

BL XPT

BL XPT

18V Hammer Drill

- 2-speed transmission
- Compact and ergonomic design
- All metal 1/2" self ratcheting chuck

Chuck capacity 13 mm (1/2")

Max Torque 125 N·m (1,100 in.lbs.)

0 - 550 / 0 - 2,100 RPM

0 - 8,250 / 0 - 31,500 IPM



XGT

TD001G 40V Max Impact Driver

- Two Tightening Modes (T-mode) and Assist Mode (A-mode)
- · One-touch 4-speed power selector button

Hex Shank 6.35 mm (1/4")

Max Torque 220 N·m (1,950 in.lbs.)

0 - 1,100 / 2,100 / 3,200 / 3,700 RPM 0 - 1,100 / 2,600 / 3,600 / 4,400 IPM

BL XPT

XGT **TD003G**

40V Max Impact Driver

- Digitally controlled mode; T-mode, for faster tightening of self-drilling screws
- Compact and ergonomic design

Hex Shank 6.35 mm (1/4")

Max Torque 210 N·m (1,860 in.lbs.)

0 - 1,100 / 2,100 / 3,200 / 3,700 RPM

0 - 1,400 / 2,600 / 3,600 / 4,100 IPM



LXT.

DTD172 18V Impact Driver

Two Tightening Modes (T-mode) and Assist Mode (A-mode)

BL XPT

One-touch 4-speed power selector button

Hex Shank 6.35 mm (1/4")

Max Torque 180 N·m (1,590 in.lbs.)

0 - 1,100 / 2,100 / 3,200 / 3,600 RPM

0 - 1,100 / 2,600 / 3,600 / 3,800 IPM





HP1630 Hammer Drill

- Industrial aluminum gear housing for durability and long tool life
- · Variable Speed Control Switch

710W (6.0 AMP)

Chuck capacity 16 mm (5/8")

0 - 3,200 RPM

0 - 48,000 IPM



HP2050H Hammer Drill

- Features a torque-limiting clutch that disengages automatically if the bit binds
- · Variable Speed Control Switch

720W (6.6 AMP)

Chuck capacity 20 mm (3/4")

0 - 1,200 / 0 - 2,900 RPM

0 - 24,000 / 0 - 58,000 IPM



HP2070 Hammer Drill

- Torque limiting clutch engineered to reduce gear damage
- Large variable speed trigger switch

1,010W (8.2 AMP)

Chuck capacity 20 mm (3/4")

0 - 1,200 / 0 - 2,900 RPM

0 - 24,000 / 0 - 58,000 IPM

ACCESSORIES



D-72908 13 pc HSS Bit Set



D-45836General Purpose
17 pc Bit Set



D-59178 18 pc Assorted Bit Set



F-06943 75 pc Drill and Bit Set







B-25828 3 pc Phillips PH2 Bits 2"



B-48795Compact Screw Guide Bit Holder

Phillips PH2 Bits B-57788 90mm (3-1/2") B-57847 150mm (6")





BL XPT

XGT **TW004G**

40V Max Impact Wrench

- 3 forward and 3 reverse Auto-Stop modes for increased efficiency
- Compact length, ideal for working in tight spaces
- Ultra-smooth variable speed trigger provides optimum control

Square Drive 12.7 mm (1/2")

Max Torque 350 N·m (260 ft.lbs.)

Nut Busting Torque 630 N·m (465 ft.lbs)

0 - 1,000 / 1,800 / 2,600 / 3,200 RPM

0 - 1,800 / 2,600 / 3,400 / 4,000 IPM



XGT

BL XPT

TW007G

40V Max Impact Wrench

- 3 forward and 3 reverse Auto-Stop modes for increased efficiency
- Compact and ergonomic design
- Ultra-smooth variable speed trigger provides optimum control

Square Drive 12.7 mm (1/2")

Max Torque 760 N·m (560 ft.lbs.)

Nut Busting Torque 1,100 N·m (810 ft.lbs.)

0 - 600 / 1,200 / 1,900 / 2,300 RPM

0 - 1,200 / 1,900 / 2,700 / 2,900 IPM

BL XPT

BL



<u>LXT</u>



DTW180 18V Impact Wrench

- Ultra-compact and ergonomic design, ideal for working in tight spaces
- Reverse Rotation Auto-Stop Mode

Square Drive 9.5 mm (3/8")

Max Torque 180 N·m (130 ft.lbs.)

Nut Busting Torque 310 N·m (230 ft.lbs)

0 - 1,300 / 2,400 RPM

0 - 2,000 / 3,600 IPM



DTW19018V Impact Wrench

- · Compact and ergonomic design
- Lightweight and rubberized soft grip handle for reduced operator fatigue

Square Drive 12.7 mm (1/2")

Max Torque 190 N·m (140 ft.lbs.)

Nut Busting Torque 320 N·m (236 ft.lbs.)

0 - 2,300 RPM

0 - 3,000 IPM



LXT DTW181 18V Impact Wrench

- Ultra-compact and ergonomic design, ideal for working in tight spaces
- Reverse Rotation Auto-Stop Mode

Square Drive 12.7 mm (1/2")

Max Torque 210 N·m (155 ft.lbs.)

Nut Busting Torque 330 N·m (245 ft.lbs)

0 - 1,300 / 2,400 RPM

0 - 2,000 / 3,600 IPM



<u>LXT.</u>



DTW300 18V Impact Wrench

- · 3 forward and 3 reverse Auto-Stop modes
- 4-speed power selection for precise fastening control in a wide range of applications

Square Drive 12.7 mm (1/2")

Max Torque 330 N·m (240 ft.lbs.)

Nut Busting Torque 580 N·m (430 ft.lbs)

0 - 1,000 / 1,800 / 2,600 / 3,200 RPM

0 - 1,800 / 2,600 / 3,400 / 4,000 IPM



<u>LXT.</u>

DTW700 18V Impact Wrench

- 3 forward and 3 reverse Auto-Stop modes
- 4-speed power selection for precise fastening control in a wide range of applications

Square Drive 12.7 mm (1/2")

Max Torque 700 N·m (520 ft.lbs.)

Nut Busting Torque 1,000 N·m (740 ft.lbs.)

0 - 500 / 1,200 / 1,900 / 2,200 RPM

0 - 1,000 / 1,700 / 2,400 / 2,700 IPM



<u>LXT.</u>

DTW1002

18V Impact Wrench

- 3-speed power selection switch
- 1/2" anvil with friction ring for quick and easy socket changes

Square Drive 12.7 mm (1/2")

Max Torque 1,200 N·m (890 ft.lbs)

Nut Busting Torque 1,600 N·m (1,180 ft.lbs.)

0 - 900 / 1,000 / 1,800 RPM

0 - 1,800 / 2,000 / 2,200 IPM



TW0350 Impact Wrench

- Efficient impact system with less vibration for longer tool life
- · Externally accessible brushes for easy replacement

400W (3.5 AMP)

Square Drive 12.7 mm (1/2")

Max Torque 350 N·m (260 ft.lbs.)

2,000 RPM

2,000 IPM



6906 Impact Wrench

- Precision gearing for smooth and efficient power transmission
- Side handle rotates 360° for operator convenience

850W (9.0 AMP)

Square Drive 19 mm (3/4")

Max Torque 588 N·m (441 ft.lbs.)

1,700 RPM

1,600 IPM

	MODEL	DESCRIPTION	RPM	SWITCH	TECHNOLOGIES
	GA004G	40V Max 4-1/2" Angle Grinder	8,500	Slide	AFT (ERAKÉ) AFT
	GA012G	40V Max 4-1/2" Angle Grinder	8,500	Paddle	EL XPT (RAKE) AFT
	GA022G	40V Max 4-1/2" Angle Grinder	Variable speed 3,000 - 8,500	Slide	AWS
(C)	GA025G	40V Max 4-1/2" Angle Grinder	Variable speed 3,000 - 8,500	Slide	MOYOR XPT AFT AWS
	GA028G	40V Max 4-1/2" Angle Grinder	Variable speed 3,000 - 8,500	Paddle	AFT (RAME) AFT
	GA031G	40V Max 4-1/2" Angle Grinder	Variable speed 3,000 - 8,500	Paddle	EL XPT AFT AWS
	GA037G	40V Max 7" Angle Grinder	7,800	Large Trigger	AWS
	GA038G	40V Max 9" Angle Grinder	6,600	Large Trigger	AWS
	DGA455	18V 4-1/2" Angle Grinder	8,500	Paddle	SL XPT AFT ADT
	DGA462	18V 4-1/2" Angle Grinder	Variable speed 3,000 - 8,500	Slide	AWS
	DGA468	18V 4-1/2" Angle Grinder	Variable speed 3,000 - 8,500	Paddle	AWS (BRAKE)

MODEL	DESCRIPTION	POWER	RPM	SWITCH	TECH
GA4530	4-1/2" Angle Grinder	720W 6.0Amp	11,000	Slide	
GA4534	4-1/2" Angle Grinder	720W 6.0Amp	11,000	Paddle	
9557HNG	4-1/2" Angle Grinder	840W 7.5Amp	11,000	Slide	
9557HPG	4-1/2" Angle Grinder	840W 7.5Amp	11,000	Paddle	
9564CV	4-1/2" Angle Grinder	1,400W 12Amp	Variable speed 2,800 - 12,000	Slide	SJS
GA4550	4-1/2" Angle Grinder	1,300W 11Amp	11,000	Slide	
GA4591	4-1/2" Angle Grinder	1,900W 15Amp	Variable speed 2,800 - 11,500	Slide	SJST (BRAKE) AFT
GA4592	4-1/2" Angle Grinder	1,900W 15Amp	11,500	Slide	SJST AFT
GA4593	4-1/2" Angle Grinder	1,900W 15Amp	Variable speed 2,800 - 11,500	Paddle	SJST (BRAKE) AFT
GA4595	4-1/2" Angle Grinder	1,900W 15Amp	11,500	Paddle	SJST AFT
GA5020	5" Angle Grinder	1,050W 10.5Amp	12,000	Trigger	SJS
GA5021C	5" Angle Grinder	1,450W 12.5Amp	10,000	Large Trigger	SJS
GA7082	7" Angle Grinder	2,700W 15Amp	8,500	Large Trigger	
GA7080	7" Angle Grinder	2,700W 15Amp	8,500	Large Trigger	Rotatable Handle
GA7070	7" Angle Grinder	2,800W 15Amp	8,500	Large Trigger	Rotatable Handle
GA9082	9" Angle Grinder	2,700W 15Amp	6,600	Large Trigger	
GA9080	9" Angle Grinder	2,700W 15Amp	6,600	Large Trigger	Rotatable Handle
GA9070	9" Angle Grinder	2,800W 15Amp	6,600	Large Trigger	Rotatable Handle

ACCESSORIES



B-69587

Diamond Blade Segmented General Purpose



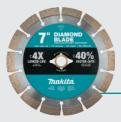
B-69593

4-1/2"
Diamond Blade
Segmented
General Purpose




B-69618

Diamond Blade Segmented General Purpose



B-69624

Diamond Blade Segmented General Purpose



E-02515

Diamond Blade Segmented General Purpose



E-02060

X-LOCK 4-1/2"
Diamond Blade
Segmented
Concrete, Marble
and granite



A-98871

Low-Vibration Diamond Cup Wheel Turbo



FAST & EFFICIENT TYING









LXT. DTR180

- Up to 5,300 ties of #3 x #3 diameter rebar using an 18V 5.0Ah Battery
- Center load reel position provides added balance

Rebar Size Capacity: #3x#3 - #5x#5

Wire Diameter (gauge): 21 ga.

Tying Speed (second): .8

18V Rebar Tying Tool

Tying Strength Levels: 6



DTR181

18V Rebar Tying Tool

- Up to 5,000 ties of #4 x #4 diameter rebar using an 18V 5.0Ah Battery
- Center load reel position provides added balance

Rebar Size Capacity: #4x#4 - #8x#7

Wire Diameter (gauge): 21 ga.

Tying Speed (second): .8

Tying Strength Levels: 6

ACCESSORIES



191L22-4 Steel Tie Wire, 21 Ga. 50/pk



191M27-0 Extension Handle







40V Max Concrete Vibrator

- Two-power mode selection allows the use of the tool for a wide range of job site applications
- Protective cover to help prevent battery contamination
- · Compact and ergonomic

Vibrations Per Minute (VPM): Power mode: 15,500 / Normal mode: 12,000

Tool only (no flexible shaft)



VR004G

40V Max Concrete Vibrator

- Two-power mode selection allows the use of the tool for a wide range of job site applications
- Protective cover to help prevent battery contamination
- Compact and ergonomic

Vibrations Per Minute (VPM): Power mode: 15,500 / Normal mode: 12,000

Shaft: ø 38 mm (1-1/2") / Length: 2.4mt (96")



<u>LXT</u> DVR850

18V Concrete Vibrator

- Dual directional switch to conveniently hold the tool in either horizontal or vertical positions
- Protective cover to help prevent battery contamination
- · Compact and ergonomic

Vibrations Per Minute (VPM): 12,500

Shaft: ø 25 mm (1") / Length: 2.4mt (96")

VR1000 Concrete Vibrator

- Lever style lock system for quick tool-less shaft installation.
- Rubber cover protects against accidental contact with the hot gear housing after prolonged use
- IPX4 water resistance

2,000 W (15Amp)

Vibrations Per Minute (VPM): 12,500

ACCESSORIES



1910C2-9

32mm x 2.4mt (1-1/4" x 8') Flexible Shaft For VR001G and VR004G

1910C4-5

38mm x 2.4mt (1-1/2" x 8') Flexible Shaft For VR001G and VR004G

198701-3

35mm x 3.5mt (1-3/8" x 11.5') Flexible Shaft For VR1000

198702-1

35mm x 4.5mt (1-3/8" x 14.8') Flexible Shaft For VR1000





DCU180Z

18V Power-Assisted Wheelbarrow

- Holds 2X 18V batteries but operates using 1 battery at a time
- 7" mechanical disc brake for faster stopping
- L.E.D. lights on each side of frame
- Handles adjust to 3 different height levels

Max load capacity: 130 kg (290 lbs.)

Traveling Speed: Forward (High / Low): 0 - 3.5 / 0 - 1.5 km/h Reverse: 0 - 1.0 km/h

Max climbing capacity: 12°



36V Power-Assisted Wheelbarrow Electric lift

- Holds 4X 18V batteries but operates using 2 batteries at a time
- Hand lever-operated mechanical axle disc brake plus electromagnetic brake (motor)
- Headlights, taillight, warning beeper and level gauge for more convenience

Max load capacity: 300 kg (661 lbs.)

Traveling Speed: Forward (3 speed option): 0 - 1.5 / 3.5 / 5.0 km/h Reverse: 0 - 1.0 km/h

Max climbing capacity: 12°



Functions as a Manual Dump with separate accessories

BL XPT

X2 18V + 18V 36V

36V Power-Assisted Wheelbarrow with Carrier

- Holds 4X 18V batteries but operates using 2 batteries at a time
- Hand lever-operated mechanical axle disc brake plus electromagnetic brake
- Headlights, taillight, warning beeper and level gauge for more convenience Max load capacity: 300 kg (661 lbs.)

Traveling Speed:

Forward (3 speed option): 0 - 1.5 / 3.5 / 5.0 km/h Reverse: 0 - 1.0 km/h

Max climbing capacity: 12°





Electric dump up to 75° Manually up to 110°

BL XPT

X2 EST + EST 36V **DCU602Z**

36V Power-Assisted Wheelbarrow Electric Dump

- Holds 4X 18V batteries but operates using 2 batteries at a time
- Hand lever-operated mechanical axle disc brake plus electromagnetic brake (motor)
- Headlights, taillight, warning beeper and level gauge for more convenience Max load capacity: 300 kg (661 lbs.)

Forward (3 speed option): 0 - 1.5 / 3.5 / 5.0 km/h Reverse: 0 - 1.0 km/h

Max climbing capacity: 12°



	MODEL	DESCRIPTION	POWER	IMPACT ENERGY	ВРМ	TECH
	HM001G	40V Max SDS MAX Demolition Hammer		9.4J	0 - 2,600	AWS
	HM002G	80V Max SDS MAX Demolition Hammer		20.9J	950 - 1,900	AVT SOFT AWS
	HM0810B	Hex Demolition Hammer	420W 8.3Amp	5.3J	2,900	
	HM0870C	SDS MAX Demolition Hammer	1,100W 10 Amp	7.6J	1,100 - 2,650	
	HM1101C	SDS MAX Demolition Hammer	1,300W 10 Amp	11.5J	1,100 - 2,650	
	HM1203C	SDS MAX Demolition Hammer	1,510W 14 Amp	19.1J	950 - 1,900	
	HM1205C	SDS MAX Demolition Hammer	1,510W 14 Amp	19.1J	950 - 1,900	
۵	HM1211B	Hex Demolition Hammer	1,090W 10 Amp	14.2J	2,000	
CORDED	HM1213C	SDS MAX Demolition Hammer	1,510W 14 Amp	18.6J	950 - 1,900	AVT SOFT
Ö	HM1214C	SDS MAX Demolition Hammer	1,510W 14 Amp	19.9J	950 - 1,900	AVT SOFT
	НМ1307СВ	Hex Demolition Hammer	1,510W 14 Amp	23.6J	730 - 1,450	
	НМ1317СВ	Hex Demolition Hammer	1,510W 14 Amp	26.5J	730 - 1,450	AVT SOFT
	HM1502	Hex Demolition Hammer	1,850W 15 Amp	48.0J	1,300	
	HM1512	Hex Demolition Hammer	1,850W 15 Amp	48.0J	1,300	AVT SOFT
	HM1812	Hex Demolition Hammer	2,000W 15 Amp	72.8J	870	AVT SOFT

ACCESSORIES



D-42450 SDS MAX Chisel Set 3pc



D-42472 SDS MAX Chisel Set 5pc

B-10621 SDS MAX Self- Sharpening Bull Point

751420-A 1-1/8" Hex Bull Point

751220-A 1-1/8" Hex Flat Chisel

D-61569 1-1/8" Hex Bull Point **D-61575** 1-1/8" Hex Cold Chisel







BL XPT AFT (BRAKE)

80V Max Power Cutter

- Delivers the power of a 75.6cc Gas Saw with up to 25% faster cutting
- Integrated Anti-Vibration mechanism
- · Integrated front Aluminum wheels
- Integrated water delivery system with water flow adjustment knob

Wheel Diameter 355 mm (14")

Max Cutting Capacity 127 mm (5")

No Load Speed 5,300 RPM

ACCESSORIES



E-16748

14" Thin Kerf Diamond Blade, Segmented, General Purpose

2X FASTER CUTTING COMPARED TO **STANDARD BLADES**



<u>[XT]</u> X2 [87+[87-367] **DCE090**

BL XPT AFT (RAK)

36V Power Cutter


- Eliminates the hassles of gas with lower weight, reduced maintenance, and zero emissions
- Electric brake stops the wheel in 4 seconds or less allowing for faster re-positioning
- Integrated water delivery system with water flow adjustment knob

Wheel Diameter 230 mm (9")

Max Cutting Capacity 88 mm (3-1/2")

No Load Speed 6,600 RPM

ACCESSORIES



E-02515

9" Diamond Blade, Segmented, General Purpose

UP TO 4X LONGER LIFE COMPARED TO STANDARD BLADES





SG1251J Wall Chaser

- Ergonomically designed front handle
- Adjustable cutting depth
- Easy-to-pull two-finger trigger


1,400W (14Amp)

Blade Diameter 125 mm (5")

Max Cutting Capacity Depth: 0-30 mm (0 - 1-3/16") Width: 6-30 mm (1/4 - 1-3/16")

No Load Speed 10,000 RPM

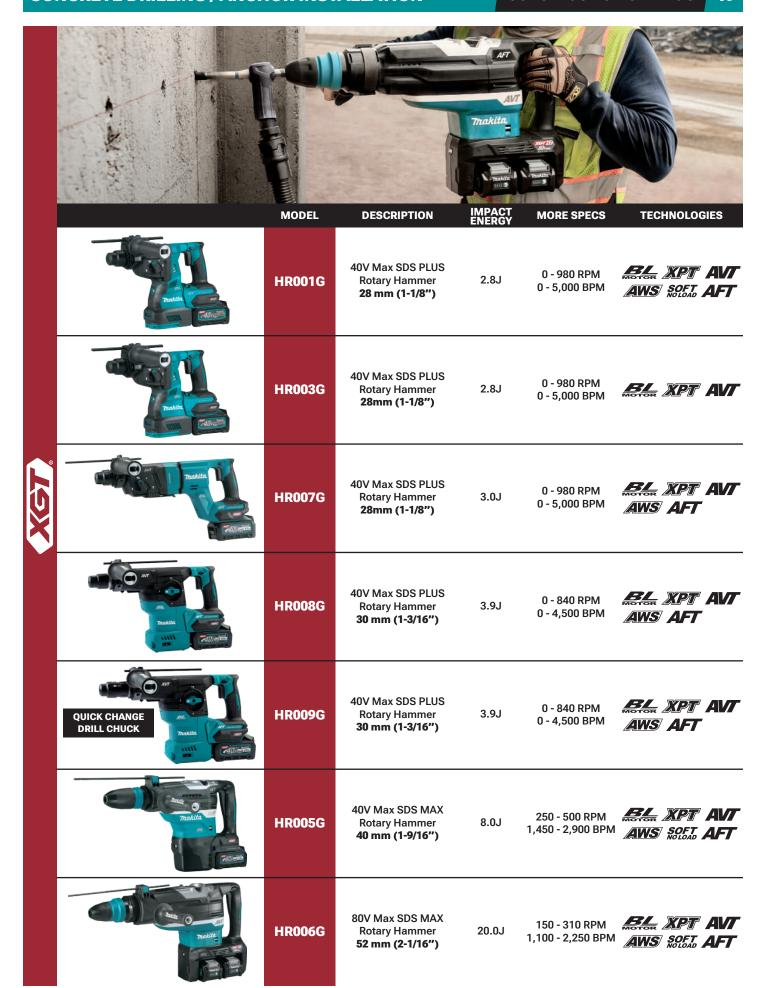
ACCESSORIES



B-69618

5" Diamond Blade, Segmented, General Purpose

UP TO 4X LONGER LIFE COMPARED TO STANDARD BLADES







		MODEL	DESCRIPTION	POWER	IMPACT ENERGY	MORE SPECS	TECHNOLOGIES
		HR1840	SDS PLUS Rotary Hammer 18 mm (11/16")	470W 4.5 Amp	1.4J	0 - 2,100 RPM 0 - 4,800 BPM	
	O Senting of	HR2470	SDS PLUS Rotary Hammer 24 mm (15/16")	780W 7 Amp	2.4J	0 - 1,100 RPM 0 - 4,500 BPM	
		HR2630J	SDS PLUS Rotary Hammer 26 mm (1")	800W 7 Amp	2.4J	0 - 1,200 RPM 0 - 4,600 BPM	
	QUICK CHANGE DRILL CHUCK	HR2631FT	SDS PLUS Rotary Hammer 26 mm (1")	800W 7 Amp	2.4J	0 - 1,200 RPM 0 - 4,600 BPM	AVT
		HR3001CJ	SDS PLUS Rotary Hammer 30 mm (1-3/16")	1,050W 7.5 Amp	3.9J	0 - 840 RPM 0 - 4,500 BPM	
		HR3011FCJ	SDS PLUS Rotary Hammer 30 mm (1-3/16")	1,050W 7.5 Amp	3.9J	0 - 840 RPM 0 - 4,500 BPM	AVT
CORDED	QUICK CHANGE DRILL CHUCK	HR3012FCJ	SDS PLUS Rotary Hammer 30 mm (1-3/16")	1,050W 7.5 Amp	3.9J	0 - 840 RPM 0 - 4,500 BPM	AVT
		HR3200C	SDS PLUS Rotary Hammer 32 mm (1-1/4")	850W 7 Amp	5.1J	315 - 630 RPM 1,650 - 3,300 BPM	
		HR4003C	SDS MAX Rotary Hammer 40 mm (1-9/16")	1,100W 11 Amp	8.3J	250 - 500 RPM 1,450 - 2,900 BPM	
		HR4013C	SDS MAX Rotary Hammer 40 mm (1-9/16")	1,100W 11 Amp	8J	250 - 500 RPM 1,450 - 2,900 BPM	AVT SOFT
	and to an in	HR4041C	Spline Rotary Hammer 40 mm (1-9/16")	1,100W 11 Amp	9.2J	230 - 460 RPM 1,300 - 2,600 BPM	
	-	HR4510C	SDS MAX Rotary Hammer 45 mm (1-3/4")	1,350W 13.5 Amp	9.4J	130 - 280 RPM 1,250 - 2,750 BPM	AVT
		HR5000	Spline Rotary Hammer 50 mm (2")	1,200W 11 Amp	11.3J	260 RPM 2,100 BPM	
		HR5202C	SDS MAX Rotary Hammer 52 mm (2-1/16")	1,510W 15 Amp	19.1J	150 - 310 RPM 1,100 - 2,250 BPM	
		HR5212C	SDS MAX Rotary Hammer 52 mm (2-1/16")	1,510W 15 Amp	20J	150 - 310 RPM 1,100 - 2,250 BPM	AVT SOFT

ACCESSORIES



D-08757 SDS PLUS Chisel Set 4pc



D-16368 SDS PLUS Chisel Set 5pc



194041-7 SDS PLUS Chuck adapter



D-53637 SDS PLUS Drill & Chisel Set 17pc



D-71205 SDS PLUS Drill & Chisel Set 14pc



D-42450 SDS MAX Chisel Set 3pc



D-42472 SDS MAX Chisel Set 5pc

ANCHOR HOLE CLEAN-UP

BL XPT



AS001G 40V Max Dust Blower

- · 4 digitally controlled speeds
- 5 nozzles included

XGT

· Built-in L.E.D. light

Max Air Volume 39 CFM

Max Air Velocity 447 MPH

Max sealed suction 10.3 kPa



BL XPT

LXT.

DAS180

18V Dust Blower

- · 4 digitally controlled speeds
- 5 nozzles included
- · Built-in L.E.D. light

Max Air Volume 39 CFM

Max Air Velocity 447 MPH

Max sealed suction 10.3 kPa

CONCRETE SEALING



LXT DCG180 18V Caulking Gun

- Drip-reduction feature automatically relieves pressure to the material to prevent excess waste
- 5-speed dial optimizes flow rate

Max Dispersing Force 5,000 N (1,100 lbs)

No load speed 0 - 28 mm/sec. (0 - 66 in/min.)

Holder Size 300, 600, 800 mL

MIXING CONCRETE AND MORTAR







- Dual handle design with ergonomic soft grip
- · Battery protective cover
- Variable speed dial

Blade diameter 240 mm (9-1/2")

0 – 500 / 0 – 920 RPM



€CGT UT002G

40V Max Mixer Keyed Chuck

- · Dual handle design with ergonomic soft grip
- · Battery protective cover
- Variable speed dial

Chuck Size 13 mm (1/2")

0 - 500 / 0 - 920 RPM



LXT DUT13018V Mixer

- BL XPT
- Rubber splash guard
- Battery protective cover
- Variable speed dial

Blade diameter 165 mm (6-1/2")

0 – 350 / 0 – 1,300 RPM



BL XPT

<u>LXT.</u> DUT121

DUT131 18V Mixer Keyed Chuck

- 18V Mixer Reyed Chuck
- Rubber splash guardBattery protective cover
- Variable speed dial

Chuck Size 13 mm (1/2")

0 – 350 / 0 – 1,300 RPM







- Up to 44% more blowing force than a 24.5cc gas blower
- · Turbo boost mode delivers 565 CFM for heavy debris
- Cruise control lever with variable speed trigger

Max. Air Volume 565 CFM

Max. Air Velocity 143 MPH

0 - 23,000 RPM





- 3-tools-in-1: vacuum, mulcher and blower
- · Cruise control lever with variable speed trigger
- · Speed lock for convenient continuous operation

Max. Air Volume 473 CFM

Max. Air Volume 120 CFM

0 - 7,850 RPM



LXT DUB18418V Blower

. .

BL XPT

- In-line fan design provides better tool balance and improved ergonomics
- Speed lock for convenient continuous operation
- · Cruise control lever with variable speed trigger

Max. Air Volume 459 CFM

Max. Air Velocity 116 MPH

0 - 18,000 RPM



UB1103

Blower / Vacuum

- Two tools in one; quickly converts to a vacuum for added versatility
- Variable speed control dial and trigger
- · Large trigger with conveniently located lock-on button


Max. Air Volume 145 CFM

Max. Air Velocity 203 MPH

0 - 16,000 RPM

DUST EXTRACTION

ACCESSORIES



127725-2 HEPA Filter For DVC265



197903-8 Filter Dust Bag, 10/Pk For DVC265



191C26-2 Filter Bag, 10/pk For DVC665




191C30-1 Reusable Dust Bag For DVC665



191D12-9

Main HEPA Filter For DVC665



P-70219

Filter Cartridge For VC2000L



P-72899


Filter Bag, 5/pk For VC2000L



195441-4 Powder Filter For VC3210L



195440-6 Poly Bag 10/Pk For VC3210L





<u>LXT.</u> <u>N2 (0) + (0) 360</u> **DVC265**

BL XPT AWS HEPA

36V Backpack Dry Dust Extractor

- Up to 62 minutes of continuous operation using two 18V 5.0Ah batteries
- · Compact and lightweight design

Capacity Paper Dust Bag: 2 L Cloth Dust Bag: 1.5 L

Air Flow Rate 64 CFM

Max Sealed Suction 11 kPa



VC2000L Class L GYUPPA Vacuum (Wet & Dry)

- Push & Clean semi-automatic filter cleaning system
- · Convenient integrated carry handle

1,000W

Tank capacity 20L

Air volume 3,6 m³/min

Max Sealed Suction 21.0 kPa



<u>LXT</u> x2 103 + 103 361 DVC665

AWS HEPA

36V Backpack Dry Dust Extractor

- Up to 62 minutes of continuous operation using two 18V 5.0Ah batteries
- · Filter cleaning mechanism

Capacity Paper Dust Bag: 6 L Cloth Dust Bag: 5.5 L

Air Flow Rate 64 CFM

Max Sealed Suction 11 kPa



VC3210L Class L GYUPPA Vacuum (Wet & Dry)

- Vacuum turns on or off automatically when connected power tool is turned on or off
- · Automatic self-cleaning filter

1,050W

Tank capacity: Dust 32L / Water 27L

Air volume 2.0 m³/min

Max Sealed Suction 22.0 kPa

BATTERY BACKPACK SOLUTIONS



IDEAL FOR ALL DAY WORK

ADJUSTABLE ERGONOMIC HARNESS

L.E.D. BATTERY CHARGE LEVEL INDICATOR



CONNECTX

PDC01 Portable Power Pack

- · Holds up four LXT batteries
- Provides up to 2X run time with LXT X2 (36V) products and 4X run time with LXT 18V products

Energy output 432 Wh

Compatible with ConnectX[™], 40V max XGT, LXT 18V and 18V X2 (36V) systems (Adapters sold separately)



CONNECTX

PDC1200A02 Portable Power Pack

Integrated battery

- Equivalent to having almost 14X LXT 18V batteries
- · Durable Design IPX4-rated

Energy output 1,200 Wh

Compatible with ConnectX[™], 40V max XGT, LXT 18V and 18V X2 (36V) systems (Adapters sold separately)



CONNECTX

BL XPT

UB002C Backpack Blower

- Delivers the power of a 64cc gas backpack blower
- For use with Portable Power Pack PDC1200 only

Max. Air Volume 670 CFM

Max. Air Velocity 160 MPH

High blowing force 22 N

DISTANCE MEASURING





LD030P Laser Distance Measure

- Simplified user interface button
- Top-class accuracy
- Dust and water resistance (IP 54)
- Includes (2) AAA batteries

Measuring range up to 30 mt (98')

Accuracy at 10mt (33'): +/- 2mm (5/64")

Laser class 2: 635 nm



LD050P Laser Distance Measure

- Multiple measurement functions
- Top-class accuracy
- Dust and water resistance (IP 54)
- Includes (2) AAA batteries

Measuring range up to 50 mt (164')

Accuracy at 10mt (33'): +/- 2mm (5/64")

Laser class 2: 635 nm



LD080P Laser Distance Measure

- Multiple measurement functions
- Top-class accuracy
- Dust and water resistance (IP 54)
- Includes (2) AAA batteries

Measuring range up to 80 mt (262')

Accuracy at 10mt (33'): +/- 1.5mm (1/16")

Laser class 2: 635 nm





ML005G 40V Max LED Work Light

- 3 Brightness Settings
- Compatible with 40V max and 18V batteries
- Dust / water-resistant construction (IP65 rated)
- Angle adjusting knobs

Illuminance at 1m from the light source (High / Mid / Low): 2,100 / 1,000 / 500 lx

Luminous flux (High / Mid / Low): 3,600 / 1,800 / 900 lm



ML009G 40V Max LED Work Light

- 3 Brightness Settings
- Compatible with 40V max and 18V batteries
- Dust / water-resistant construction (IP65 rated)
- Angle adjusting knobs

Illuminance at 1m from the light source (High / Mid / Low): 4,300 / 1,900 / 1,000 lx

Luminous flux (High / Mid / Low): 10,000 / 4,000 / 2,000 lm



LXT DML805 18V Cordless/Corded LED Work Light

- 2-mode operation
- 18V Battery or corded operation
- Integrated handle can be used as a hanging hook
- Angle adjusting knobs

Illuminance at 1m from the light source 300 / 200 lx

Luminous flux: 750 / 450 lm





LXT. **DML814 18V LED Tower Work Light**

- 3 Brightness Settings
- Extends to an overall height of 2,240mm (7-1/4 ft) • Dust / water-resistant construction (IP65 rated)
- · Adjustable light heads rotate 180° vertically

Illuminance at 1m from the light source (High / Mid / Low): 1,250 / 750 / 400 lx

Luminous flux (High / Mid / Low): 3,000 / 1,700 / 900 lm



36V Upright LED Area Light

- 3 Brightness Settings and 3 illumination range modes: 360°, left 180°, and right 180°
- Self-righting design

LXT

Dust / water-resistant construction (IP54 rated)

Illuminance at 1m from the light source (High / Mid / Low): 550 / 300 / 150 lx

Luminous flux (High / Mid / Low): 5,500 / 3,000 / 1,500 lm





€X57 CW0016

40V Max 20 L (5.3 gal) Cooler & Warmer

- Powered by 4 sources: 40V battery and 18V battery (two in parallel or one), 12V/24V DC (cigar socket), AC.
- 7 Cooling temperature settings and 7 Warming temperature settings

Cooling capacity from -18 to 10°C (0 to 50°F)

Warming capacity from 30 to 60°C (85 to 140°F)



(区) KT001G

40V Max Hot Water Kettle

- Powered by 40V battery (two in parallel or one)
 Audible burger and two soles. I. F. D. on (off quite
- Audible buzzer and two color L.E.D. on/off switch indicates the status of the kettle
- · Dual layer construction
- Boil-dry protection and Auto shut-off

Water Tank Capacity 800 mL

Boils 800ml (27 oz.) of water in 8 min.



CF001G

40V Max 235 mm (9-1/4") Fan

- Three speed settings and Oscillation selector for optimal air velocity and control
- Manually tilts 90° up and 45° down
- Automatically oscillates 45° right and left
- 3-stage automatic timer

Air Flow 5.2 / 6.5 / 8.2 m3/min

Max Air Velocity 120 / 150 / 190 m/min



<u>LXT</u> **DFV214**18V / 12V Fan Vest

- Stay cool in hot harsh job site environments
- Front buckle fastening design allows users mobility and ensures optimum fit
- Breathable water-repellent fabric with Antibacterial and deodorant lining

4 air flow settings (turbo / high / med / low)

Different size options



<u>DCW180</u>

18V 20 L (5.3 gal) Cooler & Warmer

- Powered by 3 sources: 18V battery (two in parallel or one), 12V/24V DC (cigar socket), AC
- 5 Cooling temperature settings and 2 Warming temperature settings
- · Water-resistant construction (IPX4 rated)

Cooling capacity from -18 to 10°C (0 to 50°F)

Warming capacity 55 / 60°C (130 / 140°F)



<u>LXT</u> DCM501 18V Coffee Maker

- No paper filter needed
- Compatible with both 12V and 18V batteries
- Brews one 160mL (5 oz.) cup of coffee in 5 minutes
- Boil dry protection

Water Tank Capacity 240 mL

Uses single-serve packs or ground coffee



<u>LXT</u> **DCF102**18V 180 mm (7-1/8") Fan

- Three speed settings and Oscillation selector
- Reduced wind noise level for quiet operation
 Manually tilta 2000 yrs and 450 days.
- Manually tilts 90° up and 45° down
- Automatically oscillates 45° right and left
- 3-stage automatic timer

Air Flow 3.0 / 3.8 / 4.6 m³/min

Max Air Volume 162 CFM



<u>LXT</u> **DCF203** 18V 235 mm (9-1/4") Fan

- Three speed settings and Oscillation selector
 - Reduced wind noise level for quiet operation
- Manually tilts 90° up and 45° down
- Automatically oscillates 45° right and left
- 3-stage automatic timer

Air Flow 5.2 / 6.5 / 8.2 m³/min

Max Air Velocity 120 / 150 / 190 m/min



<u>LXT.</u> DCF201

18V 250 mm (9-7/8") Fan

- Two speed settings
- Protective bumpers for increased durability
- 45° adjustable platform
- 3-stage automatic timer
- · Large carrying handle

Max. Air Volume 5.0m3/min

Max Air Velocity 90 / 120 m/min



DMR055 18V Radio/Lantern

LXT

- Multi functions: Lantern, FM/AM radio, flashlight, USB output port
- 9 programmable stations each for AM and FM radio
- Warm white light tone and color

Illuminance (High): 130 lx or more

Luminous flux (High): 260 lm or more



DMR114 18V Bluetooth Radio

LXT

- Compatible with both 12V and 18V batteries
- Equipped with Bluetooth to wirelessly connect your mobile device to play music
- Delivers rich, full stereo sound from two powerful 2.5" side-firing speakers and one 4" subwoofer

Frequency Band 87.5 - 108 MHz / 522 - 1,710 kHz

USB port for charging your mobile device



LXT DMR300

18V Bluetooth Radio

- Compatible with both 12V and 18V batteries
- Equipped with Bluetooth to wirelessly connect your mobile device to play music
- Delivers rich stereo sound from two powerful 3.5" side-firing speakers

Frequency Band FM / AM: 87.5 - 108 MHz / 520 - 1,710 kHz

Two USB ports for charging mobile devices



FitKnit™ Cut Level 1 Nitrile Coated Dipped Gloves

- High abrasion resistance for increased performance
- Touchscreen compatible for phone and tablet use

T-04117 (Small/Medium) T-04123 (Large/X-Large)



Open Cuff Flex Protection Utility Work Gloves

- High dexterity for flexibility, easy movement, and better control
- Touchscreen compatible for phone and tablet use

T-04151 (Medium) T-04167 (Large) T-04173 (X-Large)



Advanced Impact Demolition Gloves

- Up to 20% more thermoplastic rubber (TPR) for increased impact protection
- Touchscreen compatible for phone and tablet use

T-04248 (Medium) T-04254 (Large) T-04260 (X-Large)



BATTERIES & CHARGERS



22MIN.



28min.



45_{MIN}.



HIGH OUTPUT BATTERY

45_{MIN}.



2XLONGER RUN TIME

50MIN.

76min.

COMPACT SIZE

2.0Ah Battery 191L29-0 BL4020 2.5Ah Battery 191B36-3 BL4025 4.0Ah Battery 191B26-6 BL4040 **4.0Ah Battery** 1910N6-8 BL4040F **5.0Ah Battery** 191L47-8 BL4050F

LONGER RUN TIME

8.0Ah Battery 191X65-8 BL4080F



DC40RC Standard Charger 191M85-6 (120V) / 191M90-3 (240V)



DC40RA Rapid Charger191F37-5 (120V) / 191E07-8 (240V)



DC40RB Dual Port Charger191N04-8 (120V) / 191N09-8 (240V)

COMPATIBILITY









BATTERIES & CHARGERS









CHARGE TIME



CHARGE TIME



CHARGE TIME

HIGHEST OUTPUT



FASTER CHARGE TIME

1.5Ah Batterv 196235-0 **BL1815N**

2.0Ah Battery 197254-9 **BL1820B**

3.0Ah Battery 197599-5 **BL1830B**

4.0Ah Battery 197267-0 **BL1840B**

5.0Ah Battery 197280-8 **BL1850B**

6.0Ah Battery 632F69-8 **BL1860B**



DC18SD **Standard Charger** 630567-0 (120V) / 630570-1 (240V)



DC18RC **Rapid Charger** 196433-6 (120V) / 195584-2 (220V)



DC18SE **Automotive Charger** 194618-8



DC18RD **Dual Port Charger** 196963-7 (120V) / 196933-6 (220V)



DC18SF **4-Port Charger** 196426-3

